

Guidelines for FPS Licence Management



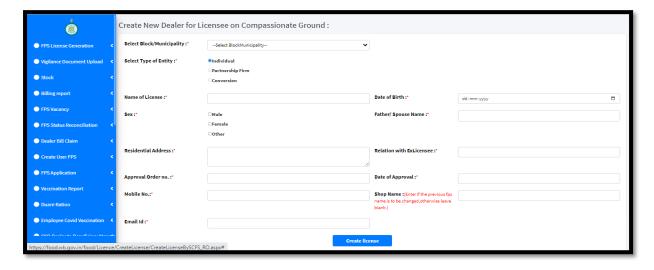
(Part II: Step-by-Step Guideline for Creation of Licence Code for a Compassionate Ground Licence, Linking of FPS with it and Generation of Dealership Licence)

Annx. to GO No.: 3656-FS/Sectt/SUP/4M-195/19 Dated 06.09.2022

1. Generation of a licence code for the approved applicant:

Login of Data Entry Operator of SCF&S/RO

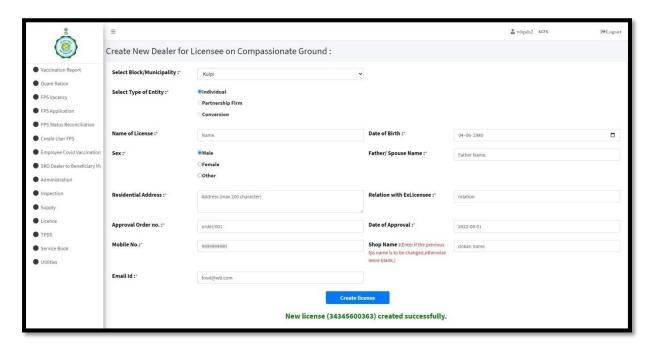
- 1.1. In his login the DEO of SCF&S/RO will go to 'FPS Compassionate Licence' > 'Create Licence Code'.
- 1.2. He will enter data as per "Proforma for Basic Information of Approved Applicant for FPS Dealership on Compassionate Ground" [annexed with this guideline] filled up and submitted by the applicant.



- 1.3. The following must be kept in mind while filling up the fields.
 - 1.3.1. The DEO will select the block/municipality in which the discontinued FPS functioned. This will not be applicable for ROs.
 - 1.3.2. For 'Name of Licensee' the name of the approved applicant will be entered with correct spelling.
 - 1.3.3. For 'Approval Order no.' the memo no. of letter granting approval in favour of the applicant from the Director, DDP&S/DR (or any other authority if declared competent by the Department from time to time) is to be entered. If the approval is granted in note sheet of a file, no. of such file may be entered.
 - 1.3.4. 'Mobile no.' and 'Email ID' of the approved applicant is to be entered. This will be used in various other functions when his Dealership commences.
 - 1.3.5. For 'Shop Name', if the name of the FPS (to be linked with this licensee) needs to be changed then the new name is to be entered. In case of individual to individual transfer this will be applicable mainly.

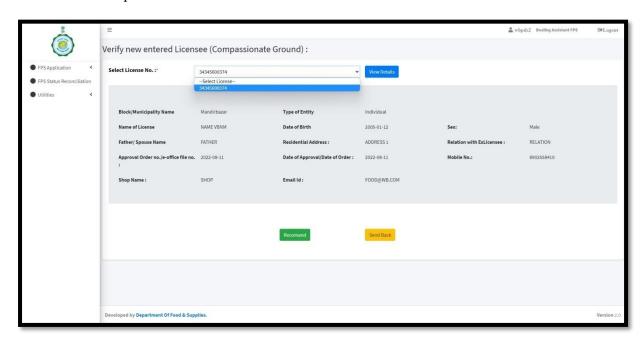
 However, some EPSs have non person specific names like 'M/s XXX
 - However, some FPSs have non-person specific names like 'M/s XYZ Enterprise' etc. If such name is to be continued under the new licensee as well, then this field is not to be filled up.

1.4. After filling up, the 'Create Licence' button is to be pressed. The new licence code created will be shown on the screen which must be kept noted.

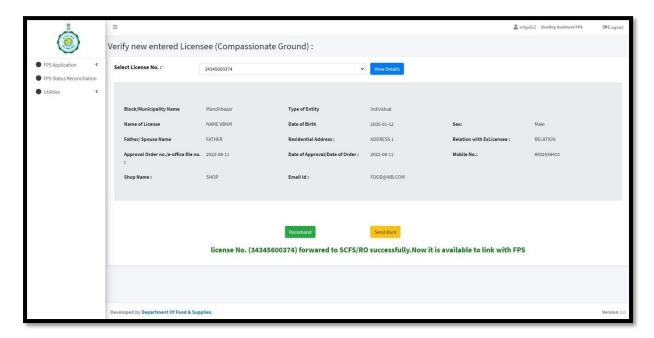


Login of Dealing Assistant of SCF&S/RO (Verifier)

1.5. The Dealing Assistant in his login will go to 'Verify Licence'. In the drop down he can find the list of licence codes created by the DEO (which are yet to be linked with any FPS). He will select licence codes one by one. On selection of a licence code this screen will open.



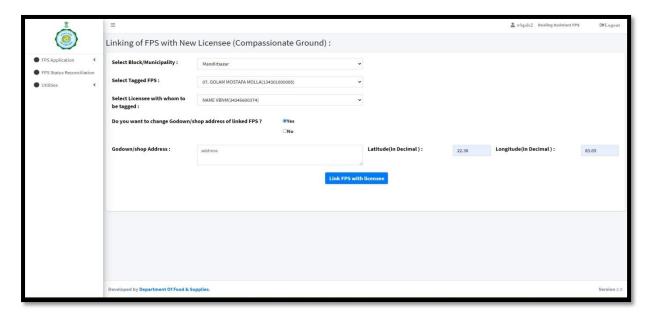
- 1.6. If the DA finds any discrepancy/mistake in the data of created licence, he will press 'Send back' to send it back to the DEO for correction.
- 1.7. If he is satisfied, he will press 'Recommend'. Now the licence code is ready for FPS linking proposal.



2. Linking of the newly generated licence code with the tagged FPS code:

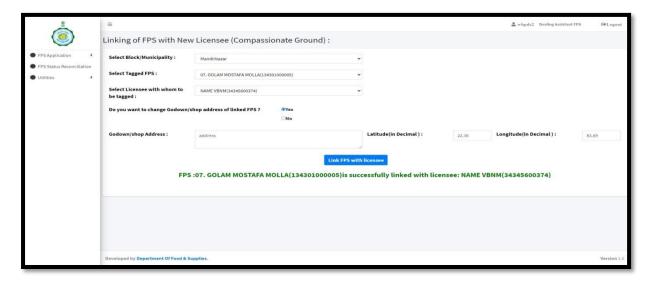
Login of Dealing Assistant of SCF&S/RO

- 2.1. Before proceeding to do this work, the Dealing Assistant must be sure of the FPS that is to be linked with the newly created licensee. He must check the FPS code and whether all the concerned beneficiaries are assigned to this FPS code.
- 2.2. The Dealing Assistant will go to 'FPS Compassionate Licence' > 'Propose FPS Linking'. This screen will open.



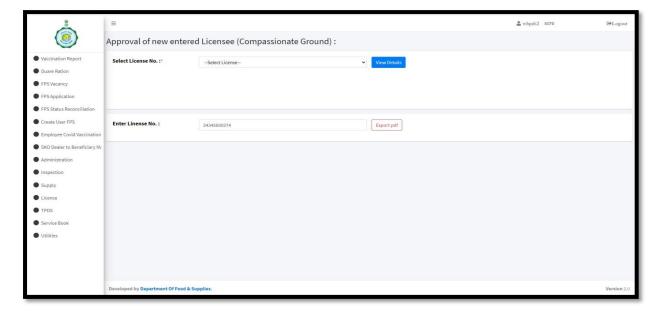
2.2.1. The DA will select the block/municipality in which the instant licensee has been created (point no. 1.3.1.). This will not be applicable for DA of ROs.

- 2.2.2. All the tagged FPSs (as marked by SCF&S in recent FPS status reconciliation exercise) in the concerned block/municipality (for ROs, in the entire subarea) will be shown in the drop down list in 'Select Tagged FPS'.
- 2.2.3. From 'Select Licensee with whom to be linked' the instant license code is to be selected.
- 2.2.4. If the licensee has been approved to continue at the same FPS premises as the previous licensee, against 'Do you want to change godown/Shop address of selected FPS?', 'No' is to be clicked. If the licensee is going to use a new premise as per approval, then the SCF&S/RO will press 'Yes' and enter full address of the new premises. Latitude and longitude of the new premises is to be entered in decimal upto 4 (four) places.
- 2.2.5. After completion of entry 'Propose Linking FPS with Licensee' button is to be pressed.
- 2.3. Now, in the screen confirmation message will show that the selected FPS and licensee have been proposed to be linked to each other.

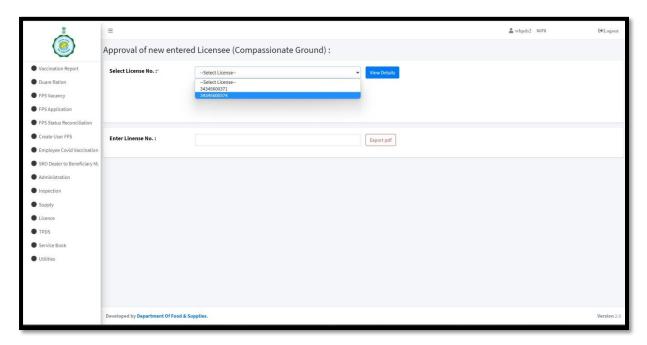


Login of the SCF&S/RO (Approver)

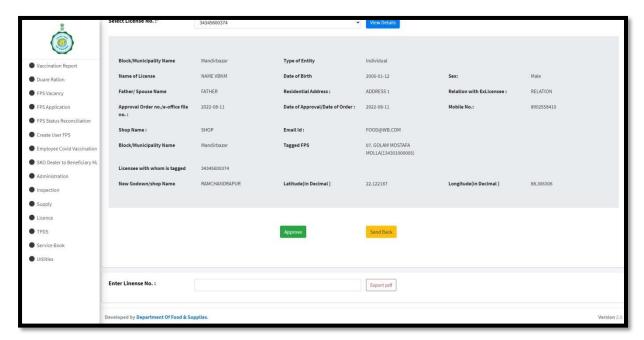
2.4. In his login the SCF&S/RO will go to 'Approve Licence'.



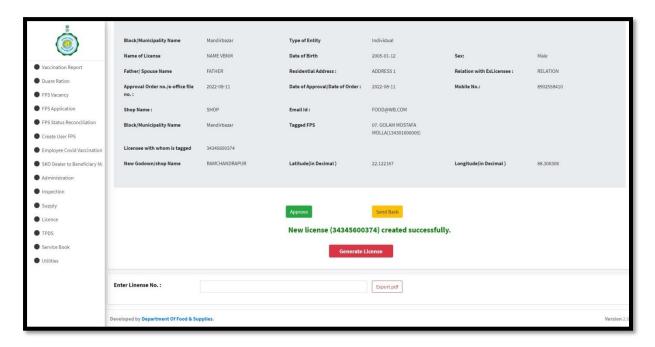
2.5. From the drop down, he will select a newly created licence code.



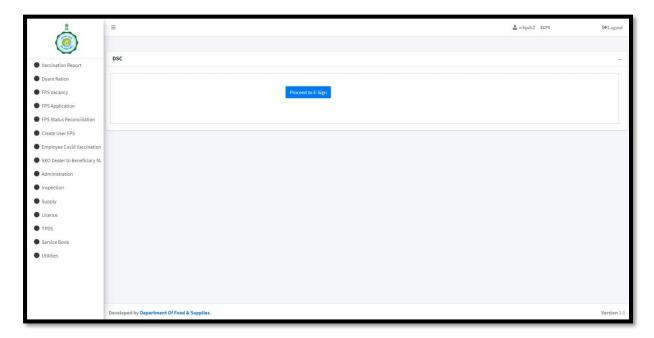
2.6.On pressing 'View Details' the entire details of the licensee as entered by DEO and verified by DA, and details of the FPS with which the DA has proposed linking will open.



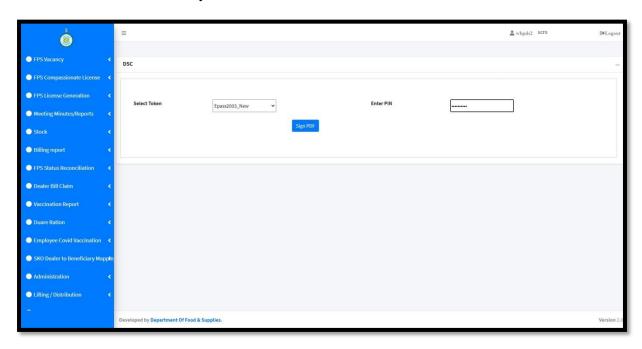
- 2.7. If he detects any discrepancy or mistake, he will send it back to the DA by pressing 'Send Back'.
- 2.8. If he is satisfied, he will press 'Approve'. Accordingly the proposed linking of the licence code and FPS code will be approved.

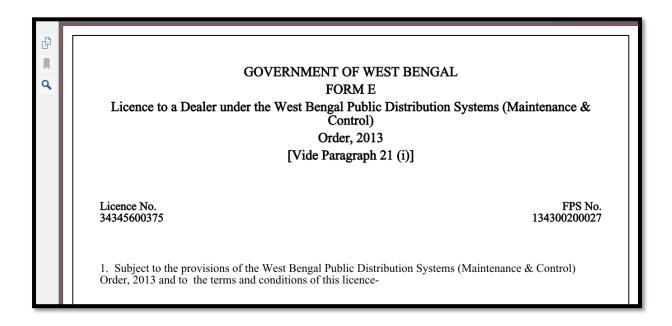


- 2.9. If the SCF&S/RO wants to generate licence in statutory form right now, he will press 'Generate Licence'.
- 2.10. Else, he may choose generation of licence later. For this he will enter the licence code in the field shown at the bottom of the screen in 2.8. and press 'Generate Licence'.
- 2.11. In both the cases (2.9. and 2.10.) the SCF&S/RO will now be required to plug in his Digital Signature e-Token. When it is in place, he will press 'Proceed to e-Sign'.



2.12. The SCF&S/RO will select the Digital Signature e-Token from the drop down list and enter pin. On pressing the button 'E-Sign and Generate Licence' the licence for the new licensee in statutory form will be downloaded.





Proforma for Basic Information of Approved Applicant for FPS Dealership on Compassionate Ground Annx. to GO No.: 3656-FS/Sectt/SUP/4M-195/19 Dated 06.09.2022

Name of FPS									
FPS Code									
-									
Applied for FPS Dealership on compassionate									
ground for which type of change									
			Partner inclusion/exclusion/replacement in Partnership Firm						
		Conversion from Partnership to Individual or							
(tick whichever is applicable)			Individual to Partnership						
		1 at titet stil	ıp						
For Individual to Individual Transfer									
1.	Name of Applicant (BLOCK	FIE	RST NAME	ST NAME MIDDLE		NAME	SURNAME		
1.	LETTERS ONLY)	1 11	WITHAML	IVIIL	MIDDLE MAIVIE		DURIVANIL		
2.	Date of Birth	(D)	DD/MM/YYYY)						
3.	Aadhaar No.	(ac ac A ac A A A A A A A A A							
4.	Sex	Ma	le	Fema	Female		Others		
5.	Name of Father/Spouse	1.126		1 01110	2 0111410		0 111015		
6.	Mobile No.								
7.	Email ID								
8.	Residential Address	House/Flat No.							
		Road/Village/Locality							
		GP/Ward No.							
		Block/ Municipality/ Municipal							
		Corporation							
			Sub-Division						
		Pol	Police Station						
		District							
		Pin Code							
9.	Name of Previous FPS Dealer		1						
	Licence No. (Old)								
11. Licence No. (Revised)									
	Relation of Applicant with him/her								
12.	Relation of Applicant with him/lies								
10	Will de FDO		- X7		1 1	3.7		1	
	Whether FPS name needs to be changed		Yes	CTTED C	ONIT	No			
14. If yes, new name (BLOCK LETTERS ONLY)									
15.	Whether Previous FPS Premises will		Yes			No			
	Continue to be Used								
			Dag no./Holding No.						
			Khatian No.						
16. If no, address of the new premises			GP/Ward No.						
			Block/ Municipality/ Municipal Corporation						
10.	ii no, address of the new premises		Sub-Division						
			Police Station						
			District						
			Pin Code						

Signature of Approved Applicant

Additional Secretary (Food) to the Govt. of West Bengal